THERMOSTATIC CONTROL UNITS

THERMOSTATIC MIXING VALVE

PREMIUM SERIES VTA360

The ESBE thermostatic mixing valves series VTA360 are designed to satisfy the highest possible market requirements when it comes to accuracy of regulation, quick reaction and safe function with high flow capacity, regardless of varying pressure conditions.



VTA360 External thread

OPERATION

Series VTA360 is primarily designed to provide a highly accurate temperature regulation in point-of-use positions for domestic hot water, at taps or showers where no further temperature-control fittings have been installed.

FUNCTION

The quick reaction thermostat and the pressure balanced control valve regulator allow the VTA360 to provide minimal changes of temperature regardless of varying pressure conditions. Symmetrical flow pattern. Scald safe*.

VERSIONS

The product range includes a wide choice of valves delivered with adapter fitting kits, each including three adapter fittings and two check valves, which facilitate easy installation and maintenance.

Supplied with a top cover, unless otherwise stated.

*) Scald safe means that in the case of a cold water failure, the hot water supply shuts off automatically.

MEDIA

These valves can handle the following types of media:

- Fresh water / Potable water
- Closed systems
- Water with antifreeze additive (glycol ≤ 50% mixture)

VALVES ARE DESIGNED FOR

	Temperatu	re range		
Series	32 - 49°C	35 - 60°C		Application
Series	(1)	(1)		Application
VTA360	0	0		Potable water, in line
VTA360	•	•	***	Potable water, point of use
VTA360				Solar heating
VTA360			*	Cooling
VTA360	0			Floor heating
VTA360		0		Radiator heating

[•] recommended O secondary alternative

TECHNICAL DATA Pressure class: PN 10 1,0 MPa (10 bar) Working pressure: Differential pressure: Mixing, max. 0,3 MPa (3 bar) max. 95°C Media temperature: Temperature stability: _ ±1°C* External thread (G), ISO 228/1 Connection: * Valid at unchanged hot/cold water pressure, minimum flow rate 4 l/min. Minimum temperature difference between hot water inlet and mixed water outlet 10°C. Material Valve housing and other metal parts with fluid contact: _ Dezincification resistant brass, DZR Surface treatment:_ PED 2014/68/EU, article 4.3 / SI 2016 No. 1105 (UK) Pressure Equipment in conformity with PED 2014/68/EU, article 4.3 and Pressure Equipment (Safety) Regulations 2016, (sound engineering

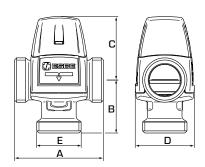
practice). According to the directive/regulation the equipment shall not

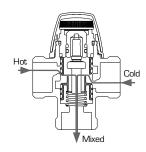
carry any CE or UKCA mark.



THERMOSTATIC MIXING VALVE

PREMIUM SERIES VTA360



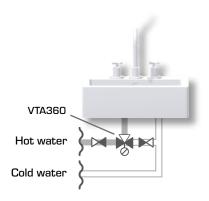


SERIES VTA362, EXTERNAL THREAD

Art. No.	Reference	Temp. range	Kvs*	Connection E	А	Dime B	nsion C	D	Note	Weight [kg]
31151400	VTA362	32-49°C	1,2	G 3/4"	70	42	52	46		0,45
31151100	VTA362	35-60°C	1,2	G ¾"	70	42	52	46		0,45
31151200			1,3	G 1"						0,48

^{*} Kvs-value in m³/h at a pressure drop of 1 bar.

INSTALLATION EXAMPLES



The shown applications are only examples of product use!

Before using the product in any application, the regional and national regulations need to be checked.



THERMOSTATIC MIXING VALVE

PREMIUM SERIES VTA360

CAPACITY DIAGRAM

