# CONTACT THERMOSTAT SERIES TSA100

ESBE TSA100 is an ON/OFF surface thermostat intended for automatic temperature control in heating circuits.







TSA122 TSA112

## **OPERATION**


The ESBE TSA100 is a ON/OFF thermostat, consisting of temperature probe connected to a switch. The switch can be used to control ON/OFF, based on the temperature measurement, any electrical device e.g. pump, boiler, etc.

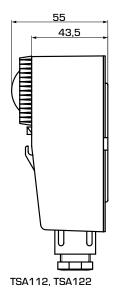
#### **FUNCTION**

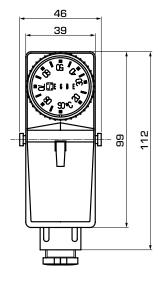
The thermostat has a temperature setting via knob and is available in two ranges  $40^{\circ}\text{C}$  –  $70^{\circ}\text{C}$  and  $20^{\circ}\text{C}$  –  $90^{\circ}\text{C}$ . According to the temperature setting the TSA100 can control e.g. pump in ON/OFF working principle. The temperature is measured via surface sensor and when the set temperature is reached the switch is released and the device which is connected to the TSA100 is turned off.

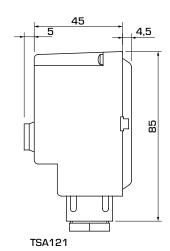
### **MOUNTING**

The TSA100 can be mounted directly on any surface, eg. pipe or manifold for underfloor heating (UHF).











## **SERIES TSA100**

Art. No.	Reference	Control range	Contacts rating	Enclosure rating	Weight [kg]	Note
86900100	TSA121	40 - 70°C ± 5°C	(C-2) 10A	IP40	0,18	Internal setting
86900200	TSA122	20 - 90°C	(C-1) 10A/ (C-2) 6A 250V AC	IP30	0,15	External setting
86900300	TSA112	20 - 90°C	(C-1) 10A/(C-2) 6A 250V AC	IP30	0.14	Internal settina